## CRYSTAL OSCILLATOR **SPREAD SPECTRUM**

# SG - 9001LB/CA/JC series

10 MHz to 166 MHz 3.3 V •Frequency range


Supply voltage

Output enable(OE) Function

1.15 mm Typ.(SG-9001LB) 1.40 mm Typ.(SG-9001CA) Thickness

•Range of spreading percentage is selectable by program

(Center or Down spread, 6 Values )



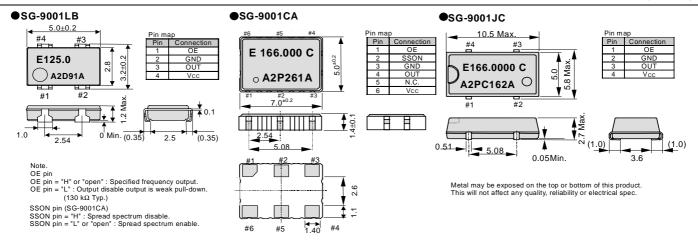
### Specifications (characteristics)

Item		Symbol	Specifications	Remarks			
Output frequency range		f <sub>0</sub>	10.000 MHz to 166.000 MHz	SG-9001JC,CA	Please contact us for inquiries regarding		
		10	10.000 MHz to 135.000 MHz	SG-9001LB	available frequencies.		
Supply voltage		Vcc	3.3 V±0.3 V				
Temperature range	Storage	T_stg	-55 °C to +100 °C	SG-9001JC	Store as bare product after unpacking.		
	temperature	i_sig	-40 °C to +125 °C	SG-9001LB,CA	Store as bare product after unpacking.		
	Operating temperature	T_use	-20 °C to +70 °C				
Current consumption		Icc	30 mA Max.	No load condition, $f_0 = 166 \text{ MHz}$			
Output disable current		I_dis	20 mA Max.	OE=GND, fo = 166 MHz			
Symmetry		SYM	45 % to 55 %	CMOS load: 50 % Vcc level, L_CMOS=15 pF			
High output voltage		Voн	Vcc-0.4 V Min.	IOH=-8 mA			
Low output voltage		Vol	0.4 V Max.	IoL= 8 mA			
Output load condition		L_CMOS	15 pF Max.				
Output enable / disable		Vih	70 % Vcc Min.	OE terminal			
input voltage		VIL	30 % Vcc Max.	OE terminal	<u> </u>		
Output rise and fall time		tr/tf	2.7 ns Max.	20 % Vcc to 80 %	Vcc level, L_CMOS=15 pF.		
Oscillation start up time		tosc	10 ms Max.	Time at minimum :	supply voltage to be 0 s		
Frequency aging		F_aging	$\pm 5 \times 10^{-6}$ / year Max.	+25 °C, First year	+25 °C, First year		

### Spread Spectrum Specifications

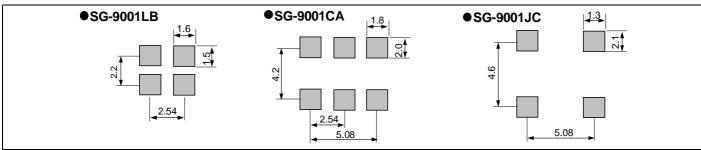
Center Spread	Code	C02P	C05P	C07P	C10P	C15P	C20P
Ceriter Spread	Percentage	±0.25 %	±0.5 %	±0.75 %	±1.0 %	±1.5 %	±2.0 %
Down Careed	Code	D05P	D10P	D15P	D20P	D30P	D40P
Down Spread	Percentage	-0.5 %	-1.0 %	-1.5 %	-2.0 %	-3.0 %	-4.0 %

#### External dimensions (Unit:mm)



### Footprint (Recommended)

(Unit:mm)



# "3D STRATEGY" EPSON TOYOCOM

In order to meet customer needs in a rapidly advancing digital, broadband and ubiquitous society, we are committed to offering products that are one step ahead of the market and a rank above the rest in quality. To achieve our goals, we follow a "3D (three device) strategy" designed to drive both horizontal and vertical growth. We will to grow our three device categories of "Timing Devices", "Sensing Devices" and "Optical Devices", and expand vertical growth through a combination of products from these categories.

Quartz devices have become crucial in the network environment where products are increasingly intended for broadband, ubiquitous applications and where various types of terminals can transfer information almost immediately via LAN and WAN on a global scale. Epson Toyocom Corporation addresses every single aspect within a network environment. The new corporation offers "Digital Convergence" solutions to problems arising with products for consumer use, such as, core network systems and automotive systems.

# PROMOTION OF ENVIRONMENTAL MANAGEMENT SYSTEM CONFORMING TO INTERNATIONAL STANDARDS

At Epson Toyocom, all environmental initiatives operate under the Plan-Do-Check-Action(PDCA) cycle designed to achieve continuous improvements. The environmental management system (EMS) operates under the ISO 14001 environmental management standard.

All of our major manufacturing and non-manufacturing sites, in Japan and overseas, completed the acquisition of ISO 14001 certification.

In the future, new group companies will be expected to acquire the certification around the third year of operations.

ISO 14000 is an international standard for environmental management that was established by the International Standards Organization in 1996 against the background of growing concern regarding global warming, destruction of the ozone layer, and global deforestation.

### **WORKING FOR HIGH QUALITY**

Epson Toyocom quickly began working to acquire company-wide ISO 9000 series certification, and has acquired ISO 9001 or ISO 9002 certification for all targeted products manufactured in Japanese and overseas plants.

Epson Toyocom has acquired QS-9000 certification, which is of a higher level.

Also, TS 16949 certification, which is also of a higher level, has been acquired.

QS-9000 is an enhanced standard for quality assurance systems formulated by leading U.S.automobile manufacturers based on the international ISO 9000 series.

ISO/TS 16949 is a global standard based on QS-9000, a severe standard corresponding to the requirements from the automobile industry.

#### **Notice**

- •This material is subject to change without notice.
- Any part of this material may not be reproduced or duplicated in any form or any means without the written permission of Epson Toyocom.
- •The information, applied circuitry, programming, usage, etc., written in this material is intended for reference only. Epson Toyocom does not assume any liability for the occurrence of infringing on any patent or copyright of a third party. This material does not authorize the licensing on for any patent or intellectual copyrights.
- •Any product described in this material may contain technology or the subject relating to strategic products under the control of the Foreign Exchange and Foreign Trade Law of Japan and may require an export license from the Ministry of International Trade and Industry or other approval from another government agency.
- •These products are intended for general use in electronic equipment. When using them in specific applications that require extremely high reliability, such as the applications stated below, you must obtain permission from Epson Toyocom in advance.
- / Space equipment (artificial satellites, rockets, etc.) / Transportation vehicles and related (automobiles, aircraft, trains, vessels, etc.)
- / Medical instruments to sustain life / Submarine transmitters / Power stations and related / Fire work equipment and security equipment / traffic control equipment / and others requiring equivalent reliability.
- In this new crystal master for Epson Toyocom, product codes and markings will remain as previously identified prior to the merger.

  Due to the on-going strategy of gradual unification of part numbers, please review product codes and markings, as they will change during the course of the coming months.
  - We apologize for the inconvenience, but we will eventually have a unified part numbering system for Epson Toyocom that will be user friendly.